

WJEC Chemistry A-level

4.8: Organic Synthesis and Analysis

Detailed Notes Welsh Specification

This work by PMT Education is licensed under CC BY-NC-ND 4.0



Note: New Web All the second s





Organic Synthesis

This area of chemistry focuses on **creating required compounds** through a series of intentional, planned out reactions. Synthesis often involves the changing of organic **functional groups** or the **lengthening** of the main carbon chain.

At A-Level, all the main functional group molecules can be linked together in a **synthesis chart** by the various reaction mechanisms they can undergo.

Obtaining Products

The chemical products formed in organic synthesis manipulations often have to undergo further **physical separations** to obtain the **pure** product. These include:

- Filtration
- Distillation
- Crystallisation
- Chromatography

These methods ensure the **maximum quality** of product and the **greatest percentage yield** possible from the synthesis processes.

Measuring Purity

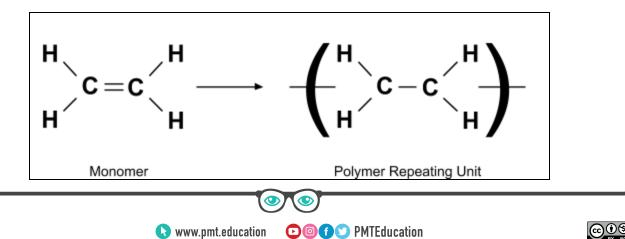
Melting points of substances can be used to determine how **pure** a substance is. Pure samples have very **sharp melting points** which can be compared to those quoted in a **data book**. **Impurities** will cause the melting point of the substance to be **lower** than expected and melting will occur over a **range** of temperatures.

Polymerisation

A polymer is a large chemical compound that is made up of **multiple repeating units**. Many **monomers** bond together to form polymers. There are two main types of polymer: **condensation** polymers and **addition** polymers.

Addition Polymers

Addition polymers are produced from **alkenes** where the **double bond** is broken to form bonds with adjacent alkenes.





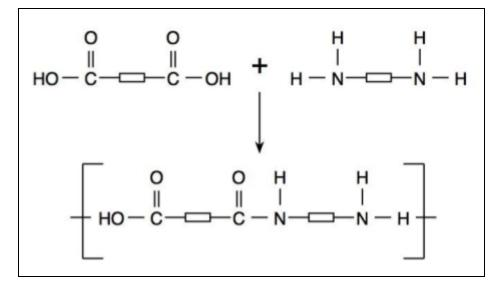
The main carbon chain of addition polymers is **non-polar**, which makes addition polymers very **unreactive**.

Condensation Polymers

Condensation polymers form when a **water molecule is removed** from the species of a reaction. There are **two main types** of condensation polymers:

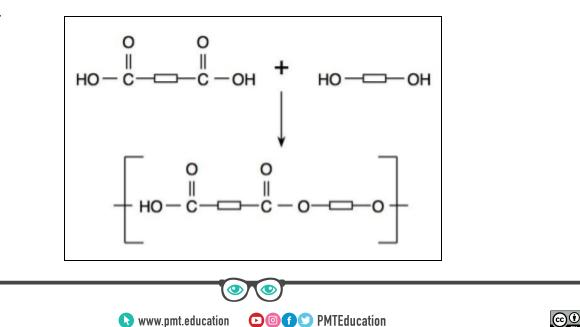
Polyamides - These are formed in a reaction between **dicarboxylic acids** and **diamines**. A molecule of water is removed, leaving an **amide linkage**. Common examples include nylon-6, nylon-6,6 and kevlar. **Nylon-6,6** is made up from **1,6-diaminohexane** and **hexanedioic acid**.

Example:



Polyesters - These are formed in a reaction between **dicarboxylic acids** and **diols**, producing an **ester linkage**. A water molecule is removed to produce the ester linkage. Common examples include **Terylene** (PET). **PET** is formed from **benzene-1,4-dicarboxylic acid** and **ethane-1,2-diol**

Example:





Condensation polymers are generally **stronger** than **addition** polymers. This is because the chains in condensation polymers contain **polar bonds**, so **permanent dipole-dipole forces** and **hydrogen bonds** exist between the polymer chains. In comparison, in **addition polymers**, the chains are generally only held together by **Van der Waals** forces.

Polymer Disposal

All polymers are **very useful** but they can be hard to get rid of as **waste products**. **Disposal** of these compounds and products made from them is where one of the **key differences** between **addition** and **condensation** polymers is highlighted.

Addition polymers are very inert with non-polar bonds meaning they are not easily broken down by species in nature. They are not biodegradable. Therefore, they have to be broken down by burning which produces harmful gases such as CO_2 , CO or SO_2 - which can lead to acid rain.

Condensation polymers such as polyesters and polyamides can be broken down through hydrolysis due to the polarity within the polymer molecules. Therefore, they are biodegradable and can be broken down easily in nature by naturally occurring water or moisture. This means polyester and polyamides can be put into landfill and will gradually breakdown naturally.

Chromatography

Chromatography is an **analytical technique** used to **separate** and **identify** component molecules of a mixture. It uses a **mobile phase** and a **stationary phase**.

Mobile and Stationary Phases

The mobile phase is a substance that allows molecules to move over or through the stationary phase. It can be in the form of a liquid or a gas depending on the type of chromatography being carried out. More soluble products move further with the mobile phase. The stationary phase is a solid or a liquid on a solid support. The greater the affinity of a molecule to the stationary phase, the shorter the distance it moves with the mobile phase.

Rf Values

Rf values are **unique** to each different component in the mixture being analysed. It is calculated by **comparing the distance** moved by the mobile phase and the individual component:

Rf = Distance moved by component

Distance moved by solvent

There are **four main types of chromatography** that use different mobile and stationary phases to obtain Rf values for the molecules present.

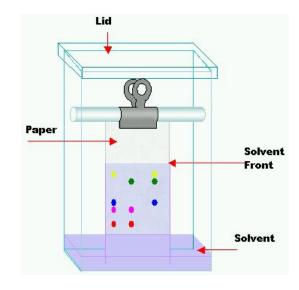




Thin-Layer Chromatography

In this method of chromatography, a **metal plate** is coated with a thin layer of **silica**. This is the **stationary phase**. The substance being analysed is dotted on the plate and then a **solvent** (**mobile phase**) is allowed to move up the plate. The plate is then **dried** in a fume cupboard to reduce toxic fumes. The **chemical traces** can then be viewed using a **UV lamp** and the distances travelled can be measured. Alternatively, a **developing agent** can be added, such as **iodine**, to allow the traces to be seen by the naked eye.

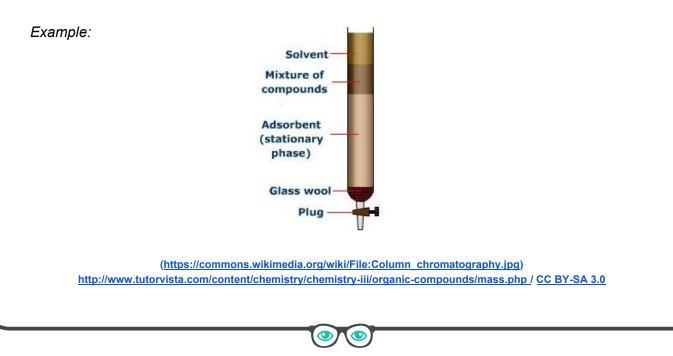
Example:



(https://commons.wikimedia.org/wiki/File:Chromatography_tank.png) Theresa Knott / CC BY-SA 3.0

Column Chromatography (HPLC)

For this method, a **vertical column** is packed with a **solid**, **powdered substance** which acts as the **stationary phase**. A **solvent** containing the mixture being analysed is then added and moves down the column as the **mobile phase**.



www.pmt.education

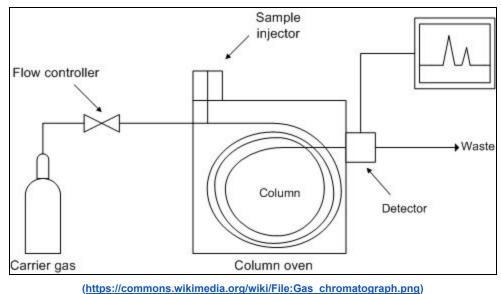


The varying affinities of the molecules present means they drain out of the column at different times, allowing them to be collected as separate samples. The time taken to drain out of the column is measured as the retention time. Similar to Rf values, retention times allow the individual components in the mixture to be identified.

Gas Chromatography

In this form of chromatography, a **thin tube is packed with a solid**, powdered substance which acts as the **stationary phase**. Instead of a solvent, a **high pressure gas** is passed through this tube as the **mobile phase**. This method is used to **separate mixtures of volatile liquids** which are fed into the gas chromatography machine as vapours.

Example:



en:user:rune.welsh / CC BY-SA 3.0

The analysis machine records a **retention time** for each component molecule in the mixture, allowing them to be **identified**.

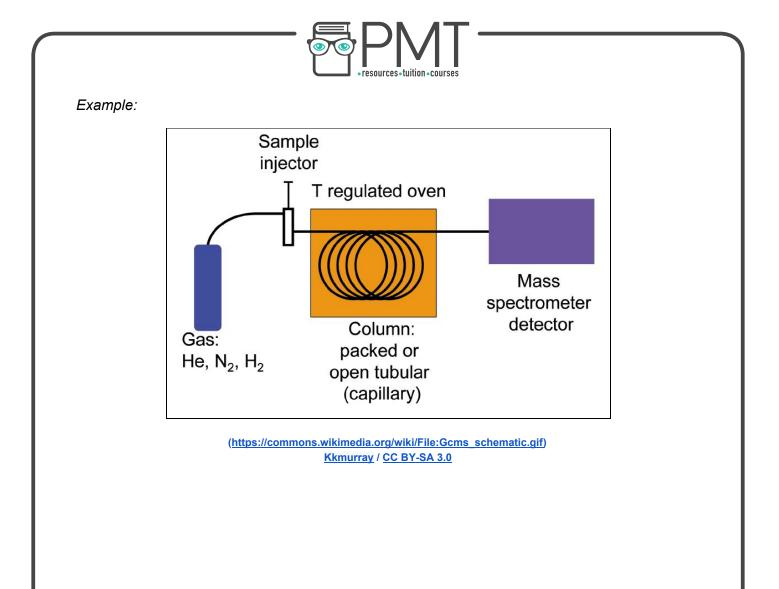
GC-MS

This is a combination of analytical techniques, **gas chromatography** and **mass spectrometry**, allowing for a **more advanced** level of molecule analysis. The molecules present are **first separated** using the gas chromatography technique. Then each molecule present is **fed directly into a mass spectrometer** so it can be accurately **identified**.

GC-MS is a much **faster analytical process** that produces **more accurate** results for molecule analysis and identification.

🕟 www.pmt.education





▶ Image: PMTEducation

